

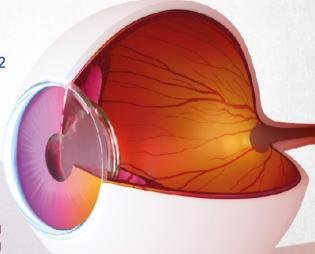


ALEXANDRIA VITREORETINAL SOCIETY

6TH ALEXANDRIA RETINA MEETING

25TH**-26**TH OF AUGUST 2022 HILTON ALEXANDRIA GREEN PLAZA

SCIENTIFIC PROGRAM





This Meeting is Accredited by:
Alexandria Faculty of Medicine
Accreditation Council





WELCOME TO THE 6TH ALEXANDRIA RETINA MEETING.

AT THE SHORE OF ALEXANDRIA THE CITY OF HERITAGE AND ART.

WE ARE PLEASED TO SHARE WITH YOU THE RETINA ART AND

KNOWLEDGE, FROM ALL OVER THE WORLD WHERE THE EAST

MEETS THE WEST ON THE 25TH-26TH OF AUGUST 2022 AT

HILTON GREEN PLAZA, ALEXANDRIA

Board

BOARD CHAIRMAN

Ahmed Magdy Bedda

ORGANIZING COMMITTEE

Ahmed Abdel Hadi

Mohamed Lolah

Muhammad Samir

AVRS BOARD

Ahmed Abdel Hadi

Amr Bessa

Ahmed Souka

Mohamed Lolah

Alga Mahmoud Fadel

Muhammad Samir



U NOVARTIS





























JAMJOOM PHARMA LTD
ADDRESS: 8 ISMAIL ELKABANY ST., FROM TAYRAN ST., NASR CITY, CAIRO PHONE: 0020223868470
info@amjoompharma.com



SPEAKERS INSTRUCTIONS...

Congress halls will be equipped with:

Two laptops: one Apple Mac & one PC with Microsoft Windows 11 and Microsoft Office 2019. Internet access will NOT be available inside the meeting rooms.

To ensure that the meeting progresses smoothly, please stick to the following instructions:

- All presentations should be recorded on a USB flash memory (preferred).
- Please save presentations in PowerPoint 2007 or later format for PC & Keynote for Apple.
- •Upload your presentation early to the Audiovisual Center (RM Events) as we will load the presentations to the hard drive of our systems before the sessions by one hour.
- No personal laptops are permitted for presentations.
- In case you have problems with your presentation(s), please do not hesitate to contact the IT support team (RM Events).



WEVENTS.

Powered by:

Scientific Program

9ay 1 Thursday 25 August 2022

(1) ay 1 | Thursday 25 August 2022

Course

08:00 - 10:00

Course

Instruction course 1& wet lab scleral buckling

Speakers: Ahmed Abdel Hadi, Ahmed Magdy Bedda, Ahmed Souka, Amir Ramadan Gomaa, Amr Bessa, Mohamed Lolah, Muhammad Samir



10:00 - 10:10

Opening ceremony & Registartion

Session | 10:10 - 11:40

Retina light house (Video of participants)

Moderator: Muhammad Samir

Chairpersons: Ahmed Abdel Baki, Mostafa Nabih

Tatyana Avanesova

Speakers: Alghareeb Albaghdady, Flavio Mac Cord, Zana Chalaby


Ahmed Ezzat, Ahmed G. Elgharieb, Ahmed Metwally, Ahmed Roshdy, Ahmed Younis,

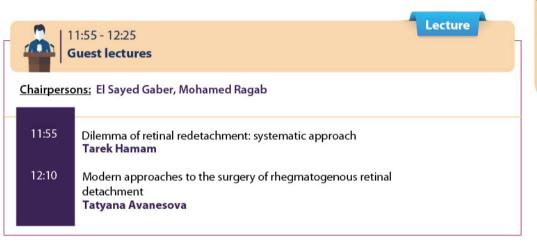
Amir Mostafa, Emad Gemeay, Hazem El Nashar, Hossam Osman, Islam Shereen,

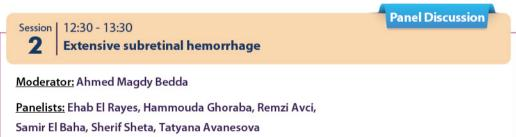
Khaled Fathy, Mohammed Al Naimy, Mohamed El Massry, Mohammed Ghoneem,

Mohammed Hassanein, Mohammed Shebl, Thary Ghait

Session







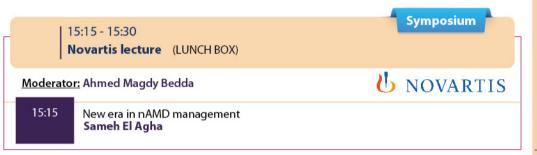


Day 1 | Thursday 25 August 2022

Session | 13:45 - 15:15 3 | Imaging biomarkers in retinal diseases Session

Moderators: Alaa Mohamed Fadel

13:45	Introduction Alaa Mohamed Fadel
13:47	Retinal imaging biomarkers of Epi-Macular membranes Rania Estawro
13:55	Quantitative metrics of UWF imaging in diabetic retinopathy Amira Moustafa
14:03	Imaging biomarkers in DME Nihal Hassan
14:11	Principles and applications of widefield OCTA Hagar Khalid
14:19	Imaging biomarkers in nAMD Karim Adly Raafat
14:27	Imaging biomarkers in retinal venous occlusions Mohamed Nowara
14:35	Imaging biomarkers in Hereditary Macular Dystrophies Magdy Moussa
14:43	Imaging biomarkers in Pachychoroidopathies Tarek Hemeida
14:51	Imaging biomarkers in CSR Mohamed Sharaf Eldin
14:59	Imaging biomarkers in uveitis Terese Kamal
15:07	Discussion



MACULAR DILEMMA panel

Moderator: Samir El Baha

Panelists: Khaled Elrakhawy, Khaled Mourad, Mohamed Lolah, Rashid Al Lakkany, Wael Soliman Speakers: Ehab El Rayes, Mohsen Abou Shousha, Remzi Avci, Mohamed Moghazy

Day 1 | Thursday 25 August 2022

Session 1	6:30 - 17:30 Session	
5 A	MD updates	
Moderator: Mohamed Lolah Chairpersons: Ossama Raslan		
16:30	Fluid as a critical biomarker in neovascular AMD management and prognosis Reem Mohsen	
16:37	Breaking the code of AMD Esraa Diab	
16:44	Role of OCT-A in management of CNV Hamdy El-Komy	
16:51	Silent non exudative CNV Mohamed Nowara	
16:58	Tailoring wet AMD management Rania Estawro	
17:05	New anti VEGF Mohamed Lolah	
17:12	Clinical types of AMD Mohamed Hassan	
17:19	Injection of AMD in special situations Mahmood Mekkawy	
17:26	Discussion	

Session

Session

Session 17:30 - 18:15
Concology and uveitis

Moderators: Ahmed Metwally, Amin Malaty, Hany Hamza

17:30 RPE tumors: A rare diagnosis

17:30	RPE tumors : A rare diagnosis Hany Hamza
17:35	Ocular masquerade in pediatric eyes. Beware of the devil inside Ihab Saad
17:40	Treatment approach in a case with chronic vasoproliferative tumors Remzi Avci
17:45	When AC or vitreal cells are not due to uveitis, and a retinal mass is not a tumor Ahmed Metwally
17:50	Wegner's granulomatosis: A diagnostic challenge Samir Shawky
17:55	White dot syndromes Eiman Abdel Latif
18:00	Steroid sparing, where and when? Terese Kamal
18:05	A dilemma of a choroidal mass Mariam Raouf
18:10	When eye and body don't go hand in hand: diagnostic and therapeutic challenge! Hind Amin

Day 1 | Thursday 25 August 2022

Panel Discussion

Session

18:15 - 19:00

ILM flaps for idiopathic macular holes: techniques and management of recurrences

Moderator: Ahmed Souka

<u>Panelists:</u> Hassan Mortada, Mohamed Ahmed El Massry Mohamed Moghazy, Mohsen Abou Shousha, Remzi Avci



21:00

Gala Dinner (Hilton green plaza by Invitation)

HYDRATES, LUBRICATES, NOURISHES

Pharma Tears

Carboxy methyl cellulose sodium 0.5%





A STEROID WITH 3 EDGES ABOVE THE OTHER STEROIDS

PharmaPred

Prednisolone Acetate 1%





GIVING A NEW PERSPECTIVE ON LIFE

DORZOLAMOL

Dorzolamide 20 mg/ml Timolol 5 mg/ml





STANDING THE TEST OF TIME

FARCOBRASONE

Tobramycin 3 mg/ml Dexamethasone 1 mg/ml





BRING BACK THE TEARS OF JOY

OPTIGUARD

Hydroxypropyl methyl Cellulose 3 mg/ml





FIGHT DARKNESS.. PROTECT NERVES

ALFABRIMO

Brimonidine Tartarate 2 mg/ml





SHIELD YOUR EYES AGAINST ALLERGENS

Pharmastin

Epinastine HCL 0.05%















VIGAMOX®





ECONOPRED® PLUS













For full prescribing information, please contact Novartis Pharma S.A.E 3 El Sawah 8t., El Amiria, Ceiro, Egypt. P.O. Box 1893 - Code 11511 Phone: +20 2 22861000 Fax: +20 2 24595345 www.novartis.com.eg

Scientific Program

ay **2** | Friday 26 August 2022

9 ay 2 | Friday 26 August 2022

Course (08:00 - 09:45	
2	nstruction course 2.OCT-angio. (Hands-on)	
Moderator: Tarek Hemeida		
08:00	OCTA Basics Tarek Hemeida	
08:10	OCTA Artifacts Mohamed Nowara	
08:20	OCTA in AMD Karim Adly Raafat	
08:30	OCTA in DR Mohamed Sharaf Eldin	
08:40	OCTA in RVO Magdy Moussa	
08:50	OCTA of Optic Nerve Hesham Ghoneim	
09:00	OCTA in miscellaneous Macular Disorders Mahmood Mekkawy	
09:10	The Future of OCTA Hagar Khalid	
09:20	Hands-on training	



Session

Session |

10:00 - 11:30

8

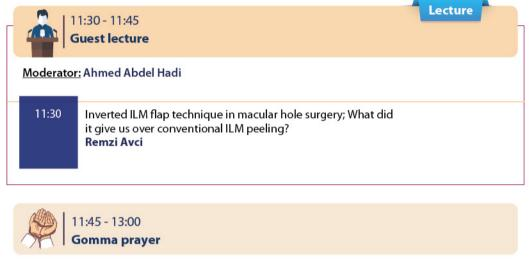
Paediatric retina

Moderator: Ahmed Abdel Hadi


Chairpersons: Ehab El Rayes, Hassan Mortada, Mohamed El Sada, Nihal Shakankiri

	ROP from diagnosis till beyond surgical management
10:00	Diagnostic tips and how to make life easier during examination Islam Shereen
10:07	Laser management, does it still has a role? Mariam Alfeky
10:14	Anti VEGF therapy in ROP Ahmed Habib
10:21	Basics in surgical management, how to plan your treatment? Muhammad Samir
10:28	Stage 4 ROP when and how to operate? Ahmed Abdel Hadi
10:35	Management of cicatricial ROP tips and tricks Ehab El Rayes
10:43	How to deal with breaks during ROP management? Ahmed Abdel Hadi
10:50	FEVR, common D.D with ROP Mohamed El Sada
10:59	Cataract surgery after vitrectomy in pediatric eyes Nihal Shakankiri
11:05	Cicatricial ROP in elderly children Ihab Saad
	Pediatric Rhegmatogenous retinal detachment
11:11	Causes, presenting signs, surgical options Mohamed Kamal
11:19	Vitrectomy for pediatric Rheg RD Hassan Mortada

9 ay 2 | Friday 26 August 2022







13:30 - 13:40
Orchidia lecture

13:45 - 14:00
Bayer lecture (LUNCH BOX)

13:45

Art of managing DME Magdy Moussa

9	14:00 - 15:00 DME capsules	
Moderator: Amr Bessa		
14:00	OCT biomarkers in DME Mohamed Sharaf Eldin	
14:05	OCT angiography in DME ; What does it add? Karim Adly Raafat	
14:10	Diabetic macular edema with epimacular membrane Ossama El Nagar	
14:15	Recent drugs and pipeline drugs in DME Tamer Moussa	
14:20	The role of micropulse laser in DME management in the Anti-VEGF era Mahmoud Abouhussein	
14:25	Anti-VEGF non responders Ossama Raslan	
14:30	Angiopoietin-2 signal blockage in the management of DME Ahmed El-Sawy	
14:35	Discussion	

Day 2 Friday 26 August 2022

Session | 15:00 - 16:15

10 Diabetic vitrectomy symposium

Panel Discussion

Alcon

Moderator: Amir Ramadan Gomaa Chairpersons: Mahmoud Soliman, Tarek Hamam

15:00	Freshly presenting vit hge Yasser Serag
15:09	NVG and vitreous hge glaucoma surgery first or vitrectomy Tarek Hamam
15:18	ILM peeling in vitrectomy for dme, routine or not at all? Amir Ramadan
15:27	Vitrectomy for refractory DME Ahmed Abdel Hadi
15:36	Routine bimanual surgery or in selected cases Mahmoud soliman
15:45	TRD analysis of the surgical forces Ahmed Moheeb
15:54	TRD with impending macular involvement, early intervention or follow up? Flavio Mac Cord
16:03	Vitrectomy for diabetic tractional detachment with no tamponade Ahmed Magdy Bedda

26 August 2022

6th Alexandria Retina Meeting

Symposium

Session | 16:15 - 17:30 | Trauma

Moderator: Mohamed Lolah

Chairpersons: Mahmoud Soliman, Omar M. Aly

16:15	Lens sparing IOFB extraction in a young phakic patient Monsef Kharboush
16:19	IoL scaffold technique in large IOFB extraction Ahmed Sharaky
16:23	Hand shake metallic foreign body removal by cutter in a sederotic eye Mostafa El Manhaly
16:27	IOFB, Different approaches Tarek Badr
16:31	Traumatic RD with surprise Mohamed Lolah
16:35	IOFB & traumatic RD Maged M. Gergess
16:39	Giant retinal break with IOFB Mohamed Beshr
16:43	Difficult traumatic retinal detachment scenarios Mohamed Hassan
16:47	Eye injuries with intraocular foreign bodies removal techniques Khaled Mourad
16:51	The challenges of intraocular FBs Ahmed Abdel Baki
16:55	Uncommon locations of IOFBs Waleed Sheta
16:59	23g Magnet in removal of IOFB Mohamed Tawfik
17:03	Laser induced retinal detachment Omar M. Aly
17:07	latroginc trauma; Serious encounters Mahmoud Soliman
17:11	Discussion 21

9 ay 2 | Friday 26 August 2022

Session | 17:30 - 18:15 Unusual uncommon strange Moderator: Ahmed Magdy Bedda Chairpersons: Mostafa Nabih, Sameh El agha 17:30 Myopic foveoschisis (unusual scenarios) Ahmed Magdy Bedda 17:33 Surprises with silicone extraction in gyrate dystrophy **Ehab El Raves** 17:36 Trans scleral approach for RD Khalid El Sabti 17:39 Subretinal band removal "my way" Samir El Baha 17:42 Twin IOL with RD **Ehab El Rayes** Intra operative repair of badly damaged IOL 17:45 Khalid El Sabti 17:48 Traumatic macular tear Sherif Sheta 17:51 Progressive diminution of vision in PFV Mostafa Nabih 17:54 Novel technique to avoid slippage in GRT surgery Bahaa Abdalla Hassan 17:57 GRT detachment, unusual presentation Ahmed Magdy Bedda 18:00 Choose to wet not to dry Mahmoud Soliman 18:03 Massive uveal effusion Sameh Elagha Recurrent MMHRD can macular buckle solve the problem?

Ahmed Abdel Hadi 18:06 18:09 Dancing crystals Muhammad Samir 18:12 Retinotomy Retinectomy, when it is the way! Mohsen Abo Shousha

Session

18:15

Closing remarks

Ahmed Magdy Bedda







ULTRAVIT® * 10K CPM bevel vitrectomy probe delivers

Improved Access to Tissue Plane^{1,**}

Reduced Retinal Traction^{2,3,**}

Faster Vitreous Removal^{4,**}



^{**} Advanced ULTRAVIT* Vitrectomy Probe compared with ULTRAVIT* Vitrectomy Probe



Organizing office in charge RM EVENTS

Mobile: +20 1275580777, +20 1223925628 E-mail: conferences@rmsolutions.net Web: www.rm-events.org